

# Pivot

# Long handle lock \$I\$0450

## Specifications

- **External dimensions (height x width x depth):** 160 x 155 x 140 mm.
- **Finish:** Rust effect.
- **Glass:** 8, 10, 12 mm.
- Lock cylinder on both sides: Yes.
- Recomended use: Indoor/outdoor.

# Characteristics

- Clamp plates made of an aluminium alloy coated with epoxy paint.
- Glass clamping gaskets made of PE.
- A2 stainless steel screws.
- Stainless steel handles.
- Frontal plates made of stainless steel.
- AISI 316 stainless steel covers.
- Euro cylinder multi point lock.
- Key activated reversible latch bolt.
- Latch bolt that moves 10 mm with one turn of the key.
- Dead bolt that moves 20 mm by turning the key twice, anti-cut treatment.
- Cylinder 40 mm from edge.
- **5** sets of keys.

#### Considerations

- The door must be 190 mm wider than the other panels.
- When using an L profile, the door must be 200 mm wider than the other panels.
- If used on a Sliding Door, the panel must be 220 mm wider than the other panels.

## Personalisation

Personalised with CLAROFLEX<sup>®</sup> logo.

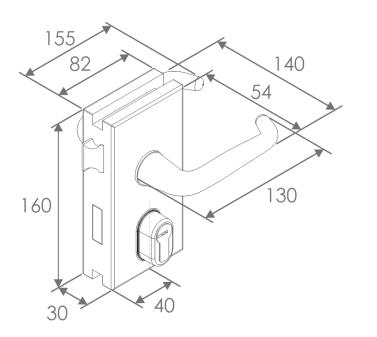
 Bespoke logo engraved on covers. Minimum order: 5 locks.

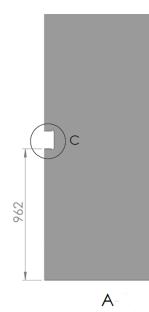
Prices	
SIS0450/8	164 €

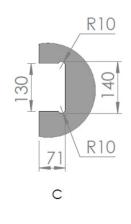
SIS0450/10

162€

SIS0450/12







177€

